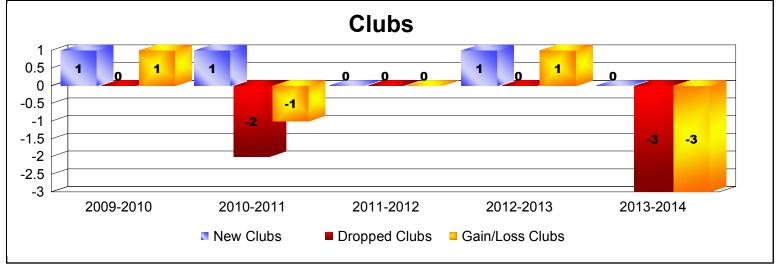
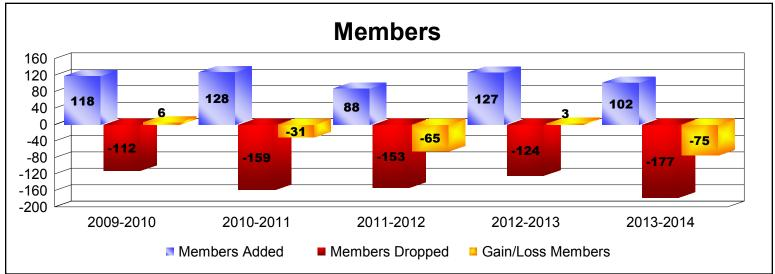
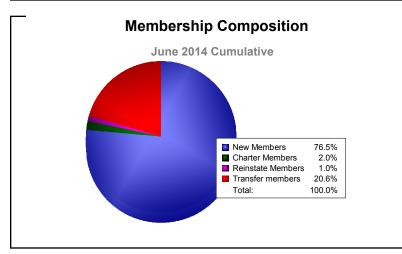
District 22 A

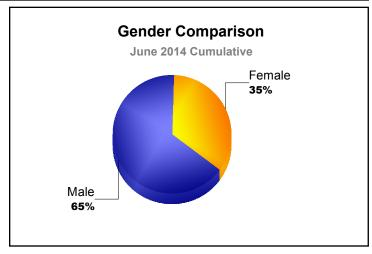
As of June 2014 Cumulative

Year	New Clubs	Dropped Clubs	Gain/ Loss Clubs	New Members	Charter Members	Reinstate Members	Transfer Members	Total Member Added	Total Members Dropped	Gain/ Loss Members
2009-2010	1	0	1	86	29	1	2	118	-112	6
2010-2011	1	-2	-1	63	20	3	42	128	-159	-31
2011-2012	0	0	0	73	8	2	5	88	-153	-65
2012-2013	1	0	1	89	29	1	8	127	-124	3
2013-2014	0	-3	-3	78	2	1	21	102	-177	-75
Average	1	-1	0	78	18	2	16	113	-145	-32









MBR0065 Page 1 of 1 9/2/2014 12:32:14PM